

- 1 30 March 2017
- 2 EMA/474186/2016
- 3 Product Development Scientific Support Department
- 4
- 5 Draft qualification opinion on plasma fibrinogen as a
- 6 prognostic biomarker (drug development tool) for all-
- 7 cause mortality and COPD exacerbations in COPD
- 8 subjects
- 9

| | _ |
|---|---|
| | _ |
| 1 | n |
| т | v |

| Draft agreed by Scientific Advice Working Party | 29 September 2016 |
|---|------------------------------|
| Adopted by CHMP for release for consultation | 13 October 2016 ¹ |
| Start of public consultation | 30 March 2017 ² |
| End of consultation (deadline for comments) | 03 May 2017 ³ |

11 12 13

Comments should be provided using this <u>template</u>. The completed comments form should be sent to <u>Qualification@ema.europa.eu</u>

14 15

| Keywords | Biomarker, chronic obstructive pulmonary disease, clinical trial, COPD, |
|----------|---|
| | endpoint, enrichment, exacerbation, hospitalisation, mortality, plasma |
| | fibrinogen |

16

17

¹ Last day of relevant Committee meeting.

² Date of publication on the EMA public website.

³ Last day of the month concerned.

30 Churchill Place • Canary Wharf • London E14 5EU • United Kingdom Telephone +44 (0)20 3660 6000 Facsimile +44 (0)20 3660 5555 Send a question via our website www.ema.europa.eu/contact



An agency of the European Union

© European Medicines Agency, 2017. Reproduction is authorised provided the source is acknowledged.

18 Introduction

- 19 The COPD Foundation, COPD Biomarker Qualification Consortium (CBQC) has presented the
- 20 background information, proposed contexts of use, and data analyses to support their proposal for the
- 21 qualification of plasma fibrinogen as a drug development tool (prognostic biomarker) to identify COPD
- 22 subjects at high risk for all-cause mortality or COPD exacerbations for inclusion in interventional clinical
- trials. The intent is to enable trials which utilize these important endpoints to be conducted more
- 24 efficiently (reduced subject numbers, reduced study costs) by study sponsors with improved
- 25 confidence in the study outcomes.

26 Background of development and intended context of use

27 Rationale for Biomarkers in COPD

28 Chronic obstructive pulmonary disease (COPD) is a chronic, progressive lung disease that is thought to

result from persistent inflammation resulting in damage to and destruction of the conducting airways

30 and lung parenchyma. In Europe, as well as throughout the world, COPD is a major public health

31 concern and is a leading cause of mortality and morbidity, significantly impacting healthcare resources.

- 32 COPD is now the third leading cause of death in the United States.³
- 33 Patients with COPD generally present with highly heterogeneous measures of disease severity and
- 34 disease activity.^{4,5} The progressive decline in lung function in patients with COPD is associated with
- 35 significant morbidity and mortality. Approved medical treatments for COPD are targeted primarily to
- 36 the relief of respiratory symptoms and the prevention and reduction of COPD exacerbations.
- 37 Reductions in the number or severity of exacerbations or an impact on mortality are both of high
- 38 interest for organizations developing novel candidate COPD therapies. However, the efficient use of
- 39 these important clinical endpoints can present a number of challenges. For studies that specify
- 40 exacerbations and/or mortality as key outcomes, it is important that the study population be composed
- 41 of subjects who are likely to have the event(s) of interest during the duration of the trial. Currently,
- 42 selection of subjects for inclusion in such studies relies primarily on clinical characteristics (e.g.,
- subjects with respiratory symptoms and/or a prior history of COPD exacerbations), yet in most clinical
 trials of COPD patients, there is evidence that 50%–60% of enrolled subjects will not experience a
- 45 COPD exacerbation over the course of a typical 6–12 month exacerbation trial. As a result, outcome
- 46 studies have required very large sample sizes or prolonged durations to ensure that a sufficient
- 47 number of events occur over the course of a study to provide appropriate statistical power which will
- 48 allow a proper assessment of the efficacy of the intervention. Additional patient characteristics which
- 49 will help to optimize the enrollment of subjects will increase clinical trial efficiency and reduce the costs
- 50 of COPD clinical trials, by reducing the number of subjects needed and the study duration whilst
- 51 minimizing exposure of a relevant patient population to investigational medicines prior to at least some
- 52 determination of their safety and effectiveness. Most importantly, an enrichment strategy may improve
- 53 the ability to detect potential clinical benefits earlier in development (i.e., in Phase II studies which
- 54 typically include fewer study subjects and are of shorter duration than studies that support
- 55 registration).
- 56 Systemic inflammation (as reflected by blood biomarkers such as IL-6, C-reactive protein (CRP),
- 57 fibrinogen, and leukocytes) has long been considered a hallmark of COPD and is likely associated with
- 58 many of the pulmonary and extra-pulmonary manifestations of COPD. Moreover, elevated
- 59 concentrations of biomarkers of systemic inflammation have been found to be associated with poorer
- 60 clinical outcomes in COPD patients, including COPD exacerbations and mortality.⁶⁻⁸
- 61

Draft qualification opinion on Plasma Fibrinogen as a Prognostic Biomarker (Drug Development Tool) for All-Cause Mortality and COPD Exacerbations in COPD subjects EMA/474186/2016

- 62 While COPD subjects, on average, consistently have elevated concentrations of circulating biomarkers
- of inflammation, it is becoming apparent from studies with large subject numbers that not all COPD
- subjects present with evidence of systemic inflammation.⁹ Though additional data are needed, subjects
- 65 with persistent measures of systemic inflammation may constitute a distinct COPD subgroup or
- 66 phenotype. The use of a biomarker or biomarker(s) that reflects systemic inflammation may improve
- the identification of subjects more likely to experience COPD exacerbations or those who have a highermortality risk.
- 69 Of the various biomarkers that are available to assess systemic inflammation, plasma fibrinogen
- 70 appears to be one of the most suitable. The reasons for this include: (1) well defined protocols for
- sample collection and processing, (2) well established, standardized, controlled, reproducible, and
- 72 widely available testing methods for determining plasma fibrinogen concentration in most clinical
- 73 laboratories, (3) relative stability and reproducibility of plasma fibrinogen concentration in stable
- 74 disease, and (4) evidence from numerous prospective and retrospective studies demonstrating
- 75 associations between elevated plasma fibrinogen and adverse clinical outcomes in COPD (i.e., COPD
- 76 exacerbations, COPD-related hospitalizations, and mortality).

77 Proposed Biomarker

- 78 Fibrinogen is a soluble glycoprotein (MW \sim 340,000). The complete fibrinogen molecule is a hexamer 79 composed of three distinct polypeptide chains that are inter-linked by disulphide bonds. Fibrinogen is 80 primarily synthesized in the liver by hepatocytes. Circulating fibrinogen is a major protein component 81 of blood (the major circulating coagulation protein by mass) and the primary determinant of blood 82 viscosity, and is a key component of the coagulation cascade (thrombin-mediated conversion of 83 fibrinogen to fibrin). The half-life of plasma fibrinogen is approximately 3-5 days. Fibrinogen is also a 84 major acute-phase reactant, its synthesis being significantly up-regulated in response to inflammatory 85 mediators, with IL-6 being an important cytokine influencing fibrinogen production by the liver. As a
- 86 result of up-regulation by inflammatory mediators, elevated concentrations of plasma fibrinogen are
- 87 observed in subjects with several chronic diseases that have inflammation as an underlying
- 88 component. These include cardiovascular disease, rheumatoid arthritis, diabetes, and COPD. In
- 89 addition to disease status, several demographic characteristics can influence plasma fibrinogen
- 90 concentration including age, gender, smoking status, body mass index (BMI), and physical activity.¹⁰
- 91 Several marketed and investigational pharmaceutical agents have been reported to influence plasma
- 92 fibrinogen concentration. For most of these molecules, the mechanism by which they increase or
- 93 decrease plasma fibrinogen is unclear, as is the impact of alteration of fibrinogen on efficacy or safety.
- 94 If qualified as a drug development tool, the use of plasma fibrinogen should not be difficult.
- 95 Standardized methods for measurement, along with appropriate quality control processes to ensure
- 96 both short-term and long-term reproducibility, are well established in most clinical testing laboratories.
- 97 Plasma fibrinogen is often measured, or can be easily incorporated in the panel of clinical laboratory
- 98 procedures typically used to evaluate and screen subjects for eligibility to participate in a clinical trial.
- 99 Thus, assessment of plasma fibrinogen should not impose any significant additional burden on subjects
- 100 or clinical staff during the conduct of a clinical trial.

101 Context of Use

- 102 The Applicant proposes that plasma fibrinogen, determined at baseline/screening as part of the overall
- 103 evaluation of a subject's eligibility for a clinical trial, is a useful biomarker in a number of settings. A
- 104 minimum plasma fibrinogen threshold of 350 mg/dL (3.5 mg/L) is recommended for both the all-cause
- 105 mortality and COPD exacerbation contexts of use. This threshold is recommended because it provides
- 106 a balance between the screening effort required to identify subjects with a high plasma fibrinogen

- 107 concentration versus enrichment with subjects more likely to experience the clinical event of interest
- 108 and the statistical power needed to demonstrate a significant treatment effect over the duration of an 109 interventional clinical trial.
- 110 The CHMP considers that three contexts of use should be considered separately, based on the data
- 111 submitted and the outcomes used in clinical trials in COPD. These are all-cause mortality,
- 112 hospitalization due to COPD exacerbation and moderate and severe COPD exacerbations.

113 Methodology

- 114 The CBQC has created an integrated database at the subject level comprised of five individual studies,
- 115 based on pre-defined criteria. All variables included in the integrated database have been coded into a
- 116 common format according to Study Data Tabulation Model (SDTM) guidelines to allow the database to
- 117 support integrated analyses pooled at the subject level.

118 Studies Included in Integrated Data Set

- 119 2) To support the qualification of plasma fibrinogen as a drug development tool for two contexts of 120 use, the CBQC Plasma Fibrinogen Working Group has included five studies in the integrated dataset. 121 These studies are:
- 122 The National Health and Nutrition Examination Survey III (NHANES III) was conducted from 123 1988 to 1994 by the National Center for Health Statistics of the United States Centers for 124 Disease Control and Prevention (NCHS 1996). NHANES III is a general population-based study 125 and is a representative sample of the United States (US) civilian population. Plasma fibrinogen concentration and spirometry (pre-bronchodilator) data are available from 8,342 adults aged 126 127 40 years and above.
- 128 Framingham Heart Study Offspring Cohort (FHSOC) was initiated in 1971. Over the ensuing 129 decades, several follow-up examinations were conducted. The cohort initially consisted of 130 5,124 subjects (all subjects were offspring or spouses of offspring of participants in the original 131 FHS). Plasma fibrinogen and pre-bronchodilator spirometry were collected beginning with 132 evaluation visit 5 of the Offspring Cohort study with follow-up hospitalization and vital status 133 information available for a 25-year period.
- 134 Cardiovascular Health Study (CHS) a general population-based study of US participants aged 135 65 years and older. The study was initiated in 1988. The original CHS cohort comprised 5,201 136 subjects recruited from four communities: Forsyth County, NC; Pittsburgh, PA, Sacramento 137 County, CA; and Washington County, MD. Plasma fibrinogen and spirometry (non-138 bronchodilator) were assessed at the baseline visit.
- 139 Atherosclerosis Risk in Communities Study (ARIC) a US general population-based study begun • 140 in 1987. The study recruited 15,792 participants in four communities: Forsyth County, NC; 141 Minneapolis, MN; Washington County, MD; and Jackson, MS. Plasma fibrinogen and spirometry 142 (non-bronchodilator) were collected at baseline.
- 143 Evaluation of COPD Longitudinally to Identify Predictive Surrogate Endpoints (ECLIPSE) is a 3-144 year prospective, observational study conducted in 46 sites in 12 countries. Patients were 145 recruited during the period December 2005 through December 2006 and were followed for 3 146 years, with assessments at 6-month intervals. The ECLIPSE cohort included 2,164 COPD 147 subjects with moderate to very severe airflow limitation (GOLD stages II, III, and IV) along 148 with smoking and non-smoking control groups. Only the COPD subjects will be included in the

- analysis for this submission. Plasma fibrinogen was measured at baseline and longitudinallyduring the 3 years of ECLIPSE.
- 151
- 152 Key Measures in the Data Set

153 **1. Definition of COPD**

154 COPD typically has been defined based upon spirometric determination of lung function. Post 155 bronchodilator spirometry provides the most rigorous definition, which lead the 2011 global initiative

156 on Chronic Obstructive Lung Disease (GOLD) guidelines to recommend, "Spirometry is required to

- make the diagnosis [of COPD] in this clinical context; the presence of a post-bronchodilator FEV₁/FVC
- 158 < 0.70 confirms the presence of persistent airflow limitation and thus of COPD" (GOLD, 2013). For the
- 159 NHANES III, CHS, ARIC, Framingham Offspring Cohort studies, spirometry measurements were
- 160 obtained without the use of a bronchodilator. In the ECLIPSE study both pre- and post-bronchodilator
- spirometry was obtained. The Applicant argues that pre-bronchodilator lung function will be an
- adequate measure of lung function impairment for looking at the relationship between plasma
- 163 fibrinogen concentration and clinical outcomes, based on a comparison of pre- and post-bronchodilator
- spirometry data from the ECLIPSE and COPDGene studies. The results indicate that for COPD subjects
- 165 included in ECLIPSE and COPDGene, pre-bronchodilator spirometry, when compared with post-
- 166 bronchodilator spirometry, can accurately identify COPD subjects.

167 2. Definition of Clinical Outcomes

- 168 An important consideration for the proposed contexts of use is the definition of clinical events used for
- 169 the analyses. For the mortality endpoint, all-cause mortality was used; for the studies included in the
- 170 integrated database, cause of death was either not adjudicated or is not available in the integrated
- dataset. Data on COPD hospitalized exacerbations is available from 3 of the 5 studies (ARIC, CHS,
- ECLIPSE). COPD exacerbations for all studies, with the exception of ECLIPSE, were defined by hospital
- discharge diagnoses, including ICD codes extracted from hospital records and all other information
 available from hospital records. For the ECLIPSE study, COPD exacerbation information (non-
- available from hospital records. For the ECLIPSE study, COPD exacerbation information (non hospitalized and hospitalized exacerbations) was captured for each reported event during the study. In
- 176 ECLIPSE, exacerbations were categorized as moderate or severe based on healthcare resource
- 177 utilization (i.e., a moderate exacerbation was one in which oral corticosteroids and/or antibiotics were
- 177 utilization (i.e., a moderate exacerbation was one in which or a controsteroids and/or antibiot 178 prescribed and a severe exacerbation was one in which the subject was hospitalized).

179 **3. Plasma Fibrinogen Determination**

- An important issue that applies to the use of plasma fibrinogen as a biomarker is potential variability due to factors such as fibrinogen stability within individuals over time, assay type, threshold for defining high fibrinogen, definition of COPD, and definition of COPD outcomes. Analyses described in this submission were conducted to assess the degree of variation present between study samples. When collapsibility could be supported, either directly or through calibration, we have pooled data across studies and populations and presented results adjusted for the effects of covariates when
- appropriate. Our aim was to provide a statistically robust strategy for analyzing plasma fibrinogenconcentration as a biomarker for enriching clinical trial populations.
- 187 concent 188
- 189 Several laboratory methods are available for the determination of plasma fibrinogen and these can be
- 190 classified into two categories: (1) indirect or functional methods that measure "clottable" fibrinogen,
- 191 and (2) direct methods that quantify the fibrinogen protein. In the five studies used for the integrated
- 192 database, Clauss-based methods were used in four studies (ARIC, CHS, Framingham Offspring Cohort,

- 193 NHANES III), while an immunologic method was used in the ECLIPSE study. The performance criteria
- 194 available, primarily intra- and inter-assay imprecision indicate that, despite differences in methods, the
- 195 intra- and inter-assay variability is similar across the methods.
- 196
- 197 Longitudinal data are required to assess intra-subject variability of plasma fibrinogen concentration
- 198 over time and to help determine the "stability" of the plasma fibrinogen concentration. Of the studies
- 199 proposed for inclusion, only the ECLIPSE study has appropriate longitudinal plasma fibrinogen
- 200 concentration assessments available. In ECLIPSE, plasma fibrinogen concentration was obtained on
- 201 multiple occasions over the 3 years of the study for a large subset of subjects.
- 202 Analysis of Plasma Fibrinogen and Clinical Outcomes

203 Statistical Analyses to Assess the Relationship between Fibrinogen and COPD Exacerbations

- 204 The relationship between plasma fibrinogen concentration, potential covariates, and COPD outcomes
- was tested in several ways. First, the crude relationship of plasma fibrinogen concentration to the risk
- 206 of COPD outcomes was tested with a logistic regression model, with the presence of mortality or at
- 207 least one hospitalized COPD exacerbation as the dependent variable. After the crude relationship
- 208 between fibrinogen and COPD exacerbations was described, univariate analyses were performed to
- assess the relationship between covariates and the outcomes of interest. Clinically relevant
- 210 characteristics that were available in each study were eligible for inclusion in the models. Cox
- 211 proportional hazards models were used to present the association between fibrinogen and COPD
- 212 outcomes, after adjustment for the effects of relevant covariates. Kaplan-Meier curves were also used
- to present the time to COPD outcomes in the integrated dataset and individual studies.

214 Determination of a Fibrinogen Threshold

- 215 As discussed previously, the selection of a threshold requires a trade-off between the added benefit of
- 216 increased risk of COPD outcomes at higher thresholds and the time and cost required to enroll subjects
- 217 with high levels of fibrinogen. The analyses described here assess the distribution of fibrinogen among
- a robust sample of subjects with COPD, as well as the relationship between fibrinogen and COPD
- 219 outcomes. While the CBQC will recommend a fibrinogen threshold which appears to maximize the
- benefit of identifying patients at increased risk for outcomes and minimize the cost of enrollment of
- subjects with higher levels of fibrinogen, institutions may wish to choose a separate fibrinogen
- threshold based on the data presented here.

223 Results

224 Characteristics of Subjects in the COPD Integrated Database

225 Among the five studies, analyzed baseline COPD populations varied with respect to the reported 226 median age (range: 46.0 years in Framingham Heart Study Offspring Cohort (FHSOC) to 71.5 years in 227 CHS), race (range: 77.6% white in NHANES to 97.7% white in ECLIPSE), and smoking status. In the 228 integrated dataset, 61.6% of COPD subjects were men. Some of the diversity in subject characteristics 229 is attributable to the different study designs, as both NHANES and FHSOC evaluated COPD subjects 230 recruited from the general population, whereas CHS and ARIC focused on subjects with increased 231 cardiovascular risk, and ECLIPSE recruited subjects from specialist centers who conduct clinical 232 intervention studies in COPD. All COPD subjects in the ECLIPSE cohort were either current or former 233 smokers, whereas the percentage of never smokers ranged from 12.8% in ARIC to 23.2% in NHANES.

- 234 COPD subjects were similar at baseline with respect to their reported weight (pooled mean:
- 235 75.6 \pm 16.8kg), height (pooled mean: 169.1 \pm 9.2 cm), BMI (pooled mean: 26.5 \pm 5.1 kg/m²), and heart

236 rate (pooled mean 73.1±13.0 BPM) across the five studies. A history of any cardiovascular (CV) 237 comorbidity was common and reported in 70.5% of subjects across the five studies. The frequency of 238 COPD subjects with prior CV comorbidities was highest in the ARIC (79.3%), CHS (94.0%), and FHSOC 239 (77.9%) study populations. However, ARIC and CHS also reported the most CV comorbidities when 240 compared with the other three studies included in this analysis. Hypertension was the most commonly 241 reported CV outcome, with 55% of subjects experiencing this comorbidity, collectively, among the five 242 studies. This was followed in frequency by circulatory problems (15.9%) as reported in the CHS and 243 ECLIPSE studies, as well as self-reported history of a heart attack or myocardial infarction (13.2%), 244 which was reported in every study but FHSOC. COPD was the most commonly reported non-CV 245 condition at baseline with a pooled proportion of 54.1% across the five studies. Nearly the entire 246 population of the ECLIPSE COPD Cohort was diagnosed with COPD at enrollment (99.4%) with the 247 exception of protocol violators. Within ECLIPSE, 47.4% of subjects had experienced a COPD 248 exacerbation. The NHANES program and ARIC study enrolled the lowest proportion of subjects with 249 COPD at baseline, with 27.3% and 28.2% of subjects reporting this comorbidity, respectively. Arthritis 250 was reported in 22.6% of subjects among four of the five trials, with the exception of the ARIC study, 251 which did not capture subject data for this outcome. The pooled percentage of subjects reporting 252 arthritis across studies is largely influenced by CHS, where 63.3% of COPD subjects reported this 253 comorbidity at baseline, compared to NHANES, FHSOC, and ECLIPSE where less than 31.5% of 254 subjects had a history of arthritis. The proportion of subjects with diabetes across the five studies was 255 16.3% (range: 11% in ECLIPSE and NHANES to 25.2% in ARIC). Over half (59.3%) of the subjects in 256 the integrated dataset reported a history of any pulmonary or chest respiratory illness other than 257 COPD at baseline. Of these, asthma and bronchitis were most commonly reported with 27.1% and 258 28.0% of subjects in the integrated dataset reporting these comorbidities at baseline, respectively.

The pooled mean baseline fibrinogen level was $351.7 \pm 89.3 \text{ mg/dL}$ (n=6,376) among COPD subjects included in the integrated dataset. Among the individual studies, subjects in ECLIPSE reported the highest mean fibrinogen level of $397.3 \pm 91.9 \text{ mg/dL}$ (after adjustment of -13.6% to account for the use of EDTA plasma instead of citrate plasma), while the study population from ARIC had the lowest mean fibrinogen at a level of $322.2 \pm 74.3 \text{ mg/dL}$. Less than 10% of subjects in the integrated dataset had a baseline fibrinogen level <250 mg/dL, while approximately 25% had a baseline fibrinogen level of \geq 400 mg/dL.

The ratio of FEV₁/FVC ranged from 44.2±11.1, as reported in ECLIPSE to high of 60.9 ± 9.1 recorded in FHSOC subjects. The pooled mean of FEV₁/FVC was 53.7 ± 12.2 across the five studies. The mean FEV₁ % predicted at baseline was lowest in ECLIPSE (43.8%) and highest among COPD subjects in ARIC (63.8%).

Hospitalized exacerbations occurring within 12 months were reported for ARIC, CHS, and ECLIPSE with
10.5% subjects reporting this outcome within 12 months among the three studies. The proportion of
subjects with hospitalized exacerbations within 12 months was highest in CHS (18.3%) and lowest in
ARIC (5.4%). The pooled mortality rate within 36 months was 9.2% across the five studies. NHANES
reported the highest percentage of subjects who died (14.1%) while the lowest mortality was observed
in ARIC (4.8%).

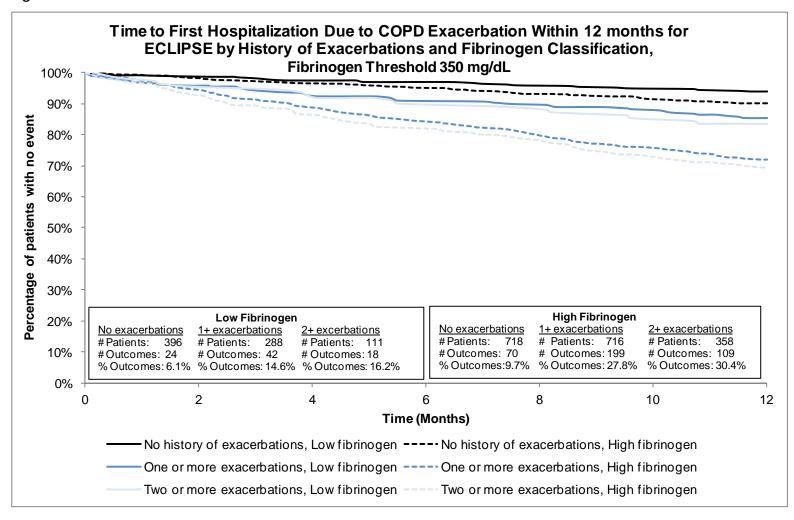
276

277 Time to First COPD Exacerbation (Kaplan-Meier Curves)

Kaplan-Meier curves are used to present the time to first hospitalized exacerbation within 12 months in
 ARIC, CHS, ECLIPSE, and in the integrated dataset of all three studies for each fibrinogen threshold

- assessed, as well as time to first COPD exacerbation (including both moderate and hospitalizedexacerbations) in ECLIPSE.
- At a threshold of 350 mg/dL, 9.5% (266/2,807) of subjects with low fibrinogen in ARIC, CHS, and
- 283 ECLIPSE had a hospitalized exacerbation within 12 months, compared to 16.8% (401/2,392) subjects
- with high fibrinogen. The percentage of subjects with high fibrinogen who experienced a hospitalized
- 285 exacerbation exceeded that of those with low fibrinogen in each study assessed.
- Figure 1 shows the percentage of subjects with one or more prior exacerbations and high fibrinogen
- who experienced a hospitalized exacerbation within 12 months (27.8%) was nearly double that of
- those with one or more prior exacerbations and low fibrinogen (14.6%). Among ECLIPSE subjects with
- high fibrinogen and a history of two or more exacerbations, 30.4% had a hospitalized exacerbation
- within 12 months.

291 Figure 1



293 Cox Models for subjects with Hospitalized COPD Exacerbation within 12 Months

- A Cox proportional hazards model, at the 350 mg/dL and 400 mg/dL thresholds, assessed the risk of hospitalized COPD exacerbations within 12 months among subjects with high vs. low fibrinogen. In
- 296 general, the risk of having a hospitalized exacerbation increased among subjects with high fibrinogen
- as the threshold increased from 250–400 mg/dL. Using a threshold of 250 mg/dL, COPD subjects in
- ARIC, CHS, and ECLIPSE with high fibrinogen appeared to be at higher risk of experiencing an outcome
- 299 (adjusted hazard ratio [HR]: 1.41), but this difference was not statistically significant (95% confidence
- interval [CI]: 0.97–2.05). No covariates were found to be statistically significant in the model ofsubjects in the integrated dataset.
- With a threshold of 300 mg/dL, COPD subjects with high fibrinogen in ARIC, CHS, and ECLIPSE were at an increased risk of experiencing a hospitalized COPD exacerbation within 12 months (HR: 1.49; 95% CI: 1.21–1.82). No statistically significant covariates were identified in the multivariate model of the integrated dataset. ECLIPSE subjects with a history of COPD exacerbations and high fibrinogen were also at increased risk of future hospitalized exacerbations within 12 months, although this association
- 307 was not observed among ECLIPSE subjects with no prior history of exacerbations and high fibrinogen.
- Using a threshold of 350 mg/dL, high fibrinogen was again found to be associated with an increased risk of hospitalized COPD exacerbations within 12 months (HR: 1.64; 95% CI: 1.39–1.93) among the total population of COPD subjects in ARIC, CHS, and ECLIPSE. No covariates were found to be
- 311 statistically significant in the model of the total dataset.
- 312 The strongest association between high fibrinogen and hospitalized exacerbations within 12 months
- 313 was observed among subjects in ARIC, CHS, and ECLIPSE when using a threshold of 400 mg/dL (HR:
- 1.81; 95% CI: 1.54–2.14). As seen in prior models, no statistically significant covariates remained in
- 315 the model using the total dataset.

316 Association of Fibrinogen and Any Exacerbation

- 317 In ECLIPSE subjects without a history of exacerbations, using a threshold of 350 mg/dL, 41.4% of
- 318 subjects with low fibrinogen (164/396) had any exacerbation (moderate or hospitalized exacerbations)
- 319 within 12 months, compared to 48.3% (347/718) with high fibrinogen. ECLIPSE subjects with a history
- 320 of one or more COPD exacerbations and high fibrinogen were at similar risk for another exacerbation of
- 321 any type within 12 months when compared to subjects with a history of exacerbations and low
- fibrinogen (75.6% vs. 70.5%). Kaplan-Meier curves reporting time to exacerbation are presented in
- 323 Figure 2.

324 Association of Fibrinogen and All-cause Mortality

- Using a threshold of 350 mg/dL, high fibrinogen was again found to be associated with an increased risk of death within 36 months (HR: 1.94; 95% CI: 1.62–2.31) among the total sample of subjects from ARIC, CHS, ECLIPSE, FHSOC, and NHANES. As seen at lower fibrinogen threshold, increased age was associated with an increased risk of death (HR: 1.07; 95% CI: 1.06–1.08), while increases in FEV₁ at baseline (HR: 0.66; 95% CI: 0.56–0.78) were found to be associated with a lower risk of death. Interestingly, results stratified by COPD exacerbation history indicate a similar mortality risk in ECLIPSE subjects with no history of COPD exacerbations (HR: 1.67; 95% CI: 1.04–2. 68) compared to
- the total ECLIPSE study population (HR: 1.49; 95% CI: 1.07–2.08). However, at a threshold of 400
- mg/dL, analysis results stratified by COPD exacerbation history indicate a higher mortality risk in
- ECLIPSE subjects with one or more prior exacerbations (HR: 1.60; 95% CI: 1.08–2.37).

- To assess the effect of fibrinogen thresholds on the sample size of COPD subjects who would need to
- be enrolled in a clinical trial assessing exacerbations or mortality, power analyses were conducted for
- each fibrinogen threshold examined.

338 In general, the sample size needed to achieve a power of 0.8 decreased as the fibrinogen threshold 339 was increased from 250 mg/dL to 400 mg/dL based on the number of hospitalized exacerbations 340 observed in the integrated dataset in 12 months. For example, at a hazard ratio of 0.6, a sample size 341 of 962 subjects would be required in each study arm using a threshold of 250 mg/dL, compared to 632 342 subjects when using a threshold of 400 mg/dL, a 34.3% decrease (Table 1). Larger sample sizes would 343 be required for hazard ratios of 0.7 or higher. When restricted to subjects with a history of 344 exacerbations (based on estimates from ECLIPSE), the sample size of a study arm decreased only 345 modestly from 152 subjects using a threshold of 250 mg/dL, to 144 subjects using a threshold of 400

- 346 mg/dL (Table 2).
- 347 Similar trends were observed for power analyses of a hypothetical clinical trial designed to assess
- mortality among COPD subjects within 3 years. Again, the sample size needed to achieve a power of
- 0.8 decreased as the fibrinogen threshold was increased from 250 mg/dL to 400 mg/dL, based on the
- number of deaths observed in the integrated dataset in a 3-year period. At a hazard ratio of 0.6, a
- sample size of 2,162 subjects would be required in each study arm using a threshold of 250 mg/dL,
- compared to 1,318 subjects using a threshold of 400 mg/dL (a 39.0% decrease).

353 CHMP Assessment of Data

354 Background and Methods

355 The submission does not discuss any in vivo models or in vitro data in support of the scientific rationale 356 and does not propose a mechanistic basis for a relationship between fibrinogen and COPD. A cursory 357 literature search identified a number of biomarker discovery publications in COPD-relevant animal 358 models where fibrinogen was identified, and a number of studies investigated potential mechanistic 359 links between COPD pathophysiology and fibrinogen production. There is significant discussion in the 360 literature around differential modulation of serum fibrinogen after steroid treatment in COPD patients 361 with acute exacerbations compared to stable COPD. Nonetheless, we can agree that there is sufficient 362 epidemiological data to pursue fibrinogen as a potential biomarker in COPD.

363 We support the inclusion of the five studies in the database. We can also agree that while the definition 364 of COPD is not in keeping with current standards in 4 out of 5 studies, it is unlikely to lead to 365 erroneous conclusions in the current context. However, several concerns regarding the sourcing and 366 accuracy of laboratory and clinical data, have been identified. The determination of a hospitalized 367 exacerbation in the ARIC and CHS studies used ICD-9 codes (490, 491, 492 and 496) and other 368 sources. SAWP noted that for the ARIC and CHS studies, only 25% of the diagnoses were made based 369 on ICD9 codes. However, many of these codes are not specific for COPD exacerbation but rather 370 capture a diagnosis of bronchitis, chronic bronchitis or emphysema. In addition, ICD coding of hospital 371 admissions for COPD are often inaccurate. In one study, discharge summaries were reviewed for errors 372 in coding for COPD admissions and the recoding led to a change in the primary diagnosis in 16% of the 373 patient stays and an additional secondary diagnosis in 18% of hospital stays. (International 374 Classification of Disease Coding for Obstructive Lung Disease: Does It Reflect Appropriate Clinical 375 Documentation? Philip Marcus, Sidney S. Braman, Chest. 2010; 138(1): 188-192. Further detail on the 376 accuracy of the diagnosis of COPD exacerbation events was requested. Per the SAWP request, the 377 CBQC reviewed the data that was used to construct the integrated database. For ARIC and CHS, the 378 categorization of hospitalizations was obtained from a combination of ICD hospital discharge codes and 379 follow-up interviews with study subjects. While they acknowledged the existence of some uncertainty

380 regarding the accuracy of the event categorization (which is always the case to some extent when

- using ICD codes or subject interviews), when analyzed separately each of the individual studies yields
- 382 similar results, i.e. plasma fibrinogen provides additional value as a prognostic factor for COPD
- exacerbations and all-cause mortality even after adjustment for identified covariates. The CBQC does
- acknowledge, as discussed at the February 10 CBQC/SAWP meeting, that the ECLIPSE study is the
- 385 only one in the integrated database that specifically enrolled COPD subjects with inclusion criteria 386 similar to those that would be used for an intervention clinical trial (along with the use of a definition of
- similar to those that would be used for all intervention clinical that (along with the use of a definitive avagarbations that is typically used in aliginal trials)
- 387 exacerbations that is typically used in clinical trials).
- 388

389 Regarding the measurement of the biomarker, in the five studies used for the integrated database, 390 Clauss-based methods were used to measure fibrinogen in four studies (ARIC, CHS, Framingham 391 Offspring Cohort, NHANES III), while an immunologic method was used in the ECLIPSE study. Further 392 detail on the methods and validity of assays, the comparability of results obtained with the 393 Clauss/modified-Clauss and the immunologic assays and the relevance of cut-off values to clinical 394 practice was requested. In response to the request, further method details were provided; while some 395 data has been provided to demonstrate that the assays used are controlled within the context of each 396 study, insufficient information has been provided to support that the assays used in the studies have 397 been appropriately validated (linearity, accuracy etc.). It is confirmed that within each study, a single 398 testing laboratory carried out the assays however, there is no comment on the cross validation of the 399 methods used between the different studies (when it is intended to pool data). Furthermore, it has not 400 been confirmed that the reference standards used across the studies were qualified against an 401 international reference standard. In the absence of a clear demonstration of comparability of results 402 obtained using the different methods/reference standards, the pooling of data from the different 403 studies could be questioned. The information provided in relation to a comparison of Clauss and 404 immunologic methods is unclear; there is no confirmation that this information relates to the exact 405 methods used in the actual studies relevant to this procedure, rather the information appears to relate 406 generally to various Clauss methods. Furthermore, while there seems to be a correlation between 407 results obtained with the immunosassay and Clauss methods, the applicant does not comment on the 408 differences observed in terms of the absolute value of fibrinogen measured or how this could impact on 409 the pooling of datasets across methods. The correction factor applied during the immunological assay 410 relates to the use of EDTA vs Citrate plasma and is not a correction factor applied in relation to the use 411 of different assays; immunoassay vs Clauss.

- 412 <u>Results</u>
- 413 There was considerable heterogeneity in baseline characteristics in the five studies which could
- 414 confound results as the higher baseline age in CHS is associated with higher mortality in that study.
- 415 Similarly, the higher baseline FEV1 in ARIC may explain the lower mortality rate seen in this study. The
- 416 proportion of never-smokers in some of the studies was 20% or higher which would be unusual for a
- 417 COPD trial population and begs the question if some of these subjects have asthma rather than COPD.
- 418 On the raw data, there appears to be an association between higher fibrinogen levels and the
- 419 outcomes of interest, COPD exacerbations and mortality. For the exacerbation endpoints, it is possible
- 420 to explore the additional risk that fibrinogen confers when factoring for a history of prior exacerbations.
- 421 There seems to be a definite association between high fibrinogen and hospitalized exacerbations,
- regardless of fibrinogen threshold. Within the ECLIPSE data, it appears to be present even after
- 423 factoring for prior history of exacerbations, a known risk factor for further exacerbations (Figure 1 of
- 424 briefing package). There does not seem to be a strong association between all exacerbations

- 425 (moderate and severe) and high fibrinogen, regardless of prior history of exacerbation or not (Figure 2
- 426 of briefing package). The key factor influencing risk of an exacerbation in this dataset appears to be a
- 427 prior history of an exacerbation.
- 428 The degree to which these associations are due to the severity of COPD was of interest to CHMP. The
- 429 CBQC conducted analyses of the individual studies and the integrated dataset to generate Kaplan-
- 430 Meier curves to show the relationship of each GOLD stage with all exacerbations within the first 12
- 431 months of follow up, hospitalized exacerbations within the first 12 months of follow up, and all-cause
- 432 mortality within 36 months of follow up. The Kaplan-Meier plots, univariate, and multivariate models
- 433 show an association between GOLD stage and the outcomes of interest, as expected.
- 434 When analyses are done to estimate how these findings would translate into sample sizes for clinical 435 trials, reductions in sample size seem substantial when based on three studies which provided data on 436 (Table 1) hospitalized exacerbations but only a modest decrease in sample size is required from 296 to 437 284 at 0.7 HR when using all exacerbations from the ECLIPSE data (Table 2). The patient selection in 438 this study is probably more in line with that currently is use in clinical trial design in COPD where a 439 prior history of at least one exacerbation in the previous year would usually be an inclusion criterion. 440 Furthermore, the assumptions used to calculate the sample sizes may not be correct and other 441 scenarios could influence the outcome.
- 442 With regard to the association between baseline fibringen and all-cause mortality, using a threshold of 443 350 mg/dL, high fibrinogen was found to be associated with an increased risk of death within 36 444 months (HR: 1.94; 95% CI: 1.62–2.31) among the total sample of subjects from ARIC, CHS, ECLIPSE, 445 FHSOC, and NHANES, with HRs ranging from 1.07 to 3.82 across the individual studies (figure 3). How 446 much of this is due to increased CV mortality associated with high CV morbidity is not clear. In 447 particular, 2 of the large studies recruited subjects with high CV risk and therefore higher mortality in 448 the high fibrinogen groups would be expected, based on CV association alone. The SAWP was 449 interested in assessing how much of the mortality noted in the Qualification Package is due to the 450 cardiovascular risk vs. COPD and requested analyses exploring the added risk of fibrinogen when 451 severity of COPD disease is taken into account. CBQC noted that the impact of co-morbidities was an 452 important consideration in the analysis, but the ability to tease out the contribution is difficult. It is 453 important to note that when the analysis plan was developed, potential co-morbidities and co-variates 454 were statistically assessed. Those that had an impact of at least 10% or which were statistically 455 significant were carried through the analysis and used for adjustment of the final hazard ratio models. 456 After the adjustments were made, plasma fibrinogen remained as a significant predictor of
- 457 exacerbation risk and all-cause mortality.
- The SAWP was also interested in assessing the added benefit of including plasma fibrinogen as an enrichment factor in trials with mortality as an endpoint, over and above current enrichment factors based on COPD stage and history of exacerbations. Looking at the ECLIPSE data alone, the percent of ECLIPSE subjects with one or more prior exacerbations and high fibrinogen who died within 36 months (12.4%) was fifty percent larger than that of those with one or more prior exacerbations and low fibrinogen (8.0%), which would seem to indicate that fibrinogen increases the risk independently of exacerbation history.
- 465 When analyses are done to estimate how this would translate into sample sizes for clinical trials,
- reductions in sample size seem substantial when based on the full dataset, with sample size reductions
- of 30% (table 3). The SAWP requested similar analyses based on the ECLIPSE data alone. This shows
- that more modest decrease in sample size are expected based on this dataset, 8-14%, depending on
- whether a prior history of exacerbation was included as a factor or not (table 4).

470 Qualification Opinion

The evidence from these observational data supports the role of plasma fibrinogen as a prognostic

biomarker in COPD. However, the strength of the association is quite modest and confounded by other

473 factors. Furthermore, the pooling of data from several studies which used different fibrinogen assays,

the retrospective sourcing of key data and the associated validation issues outlined above pose

475 limitations in terms of interpreting the data and in terms of recommending a specific threshold for use476 in clinical practice.

477 The CHMP agrees that, based on the data, an increase in plasma fibrinogen is associated with an

478 increased risk of all-cause mortality and hospitalized exacerbations and this is present, albeit with a

weaker association, even after adjusting for confounding variables. From the available dataset, the

480 identified threshold that is considered most useful is 350mg/dl. However, given the difference in assay 481 methods in the different studies in the dataset and the lack of a centralized laboratory to determine

482 plasma fibrinogen levels, the applicant (CQBC) is suitably cautious in their recommendation on the

483 threshold and advise that institutions may wish to choose a separate fibrinogen threshold based on the

484 data presented here. This cautious approach is endorsed. Plasma fibrinogen can be a useful

485 enrichment factor/biomarker in the context of a trial where all-cause mortality or hospitalized

- 486 exacerbation is an outcome of interest, since it is estimated that sample size reductions of 8-30%,
- 487 depending on whether the ECLIPSE or full dataset is used, could be anticipated.

488 While it is agreed that plasma fibrinogen is a reasonable additional selection criterion to enrich the 489 study population for demonstrating an effect on all-cause mortality or hospitalized exacerbations, the 490 extrapolation of results demonstrated in this enriched population to the wider COPD population would 491 have to be addressed. From a regulatory perspective, a clinical development solely in an enriched 492 population might only support a claim for an indication in that restricted population. The magnitude of 493 the benefit in that select population may be different to that in an unselected population resulting in a 494 different risk/benefit profile. In addition, if elevated plasma fibrinogen is a predictor of response to a 495 particular agent, the effects seen in the selected population may not be predictive of response in a 496 broader COPD setting. While the evidence on the association of increase in plasma fibrinogen and 497 increased incidence of severe exacerbations is reasonably clear, the quantitative estimation of the 498 'increased incidence' for a given threshold cannot be considered to be equally robust due to the 499 potential difference in standards of treatment across the supporting data set. Therefore it is

500 recommended that the sample size estimation using these data should use a conservative approach.

501 The CHMP also agrees that, based on the ECLIPSE data, an increase in plasma fibrinogen is associated 502 with an increased risk of moderate and severe exacerbations. However, there is insufficient evidence to 503 qualify it as a prognostic biomarker in the context of a trial where moderate and severe exacerbations 504 is an outcome of interest since the association appears to be linked to severity of disease and history 505 of exacerbations. This may indicate that a particular phenotype of COPD patients with increased 506 inflammatory markers and more frequent exacerbations is selected by the fibrinogen cut-off. The 507 proposed biomarker does not add substantially to the clinical criteria already in use to enrich trial 508 populations as evidenced by the small reduction in sample size estimates using various fibrinogen cut-509 offs. The implications for more efficient use of resources in terms of ability to conduct smaller studies 510 in a more timely manner through its incorporation into clinical trial design is not very convincing.

511 When plasma fibrinogen is used as patient selection criteria to enrich the study population, it is

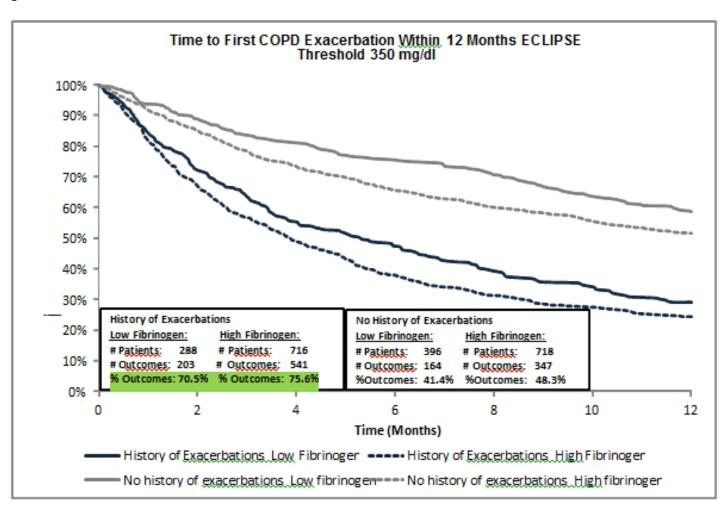
- 512 recommended that the measurement of plasma fibrinogen at baseline for determining eligibility should
- 513 be in samples obtained from patients with stable COPD (e.g. no exacerbation or use of systemic

- 514 steroids within last 4 weeks). The effects of treatment for COPD on plasma fibrinogen levels and
- 515 impact on desired outcomes are not known.

516 Suggestions for further work

- 517 The CHMP advises that investigators incorporate thresholds for fibrinogen into clinical trial design to
- 518 substantiate if and to what extent this prognostic factor determines outcomes of interest, the likelihood
- 519 for extrapolation from an enriched population to a broader COPD population, what impact it has on
- 520 recruitment time and screening failures and to what extent it reduces study size in phase II and III
- 521 development.

522 **Figure 2**.



523

Table 1: Sample sizes by fibrinogen level and hazard ratio to achieve a power of 0.8 in a study comparing survival curves for "control" and "treatment" groups based on the number of hospitalized COPD exacerbations over a 12 month time-period

| | Total sample | size by hazard | | |
|------------------|--------------|----------------|-------|--|
| Fibrinogen level | 0.60 | 0.70 | 0.80 | Survival estimates from Cox model (monthly) |
| > 250 | 962 | 1,826 | 4,366 | 0.99, 0.98, 0.96, 0.95, 0.94, 0.93, 0.92, 0.91, 0.90, 0.89, 0.88, 0.87 |
| > 300 | 874 | 1,658 | 3,966 | 0.99, 0.97, 0.96, 0.95, 0.94, 0.92, 0.91, 0.90, 0.89, 0.88, 0.86, 0.85 |
| > 350 | 750 | 1,426 | 3,414 | 0.99, 0.97, 0.95, 0.94, 0.93, 0.91, 0.90, 0.88, 0.87, 0.86, 0.84, 0.83 |
| > 400 | 632 | 1,202 | 2,880 | 0.98, 0.96, 0.94, 0.92, 0.91, 0.89, 0.88, 0.86, 0.84, 0.83, 0.81, 0.80 |

524

525 Table 2: Sample sizes by fibrinogen level and hazard ratio to achieve a power of 0.8 in a study

526 527 comparing survival curves for "control" and "treatment" groups based on the number of exacerbations

over a 12 month time-period, among subjects with a history of exacerbations in ECLIPSE

| | Total sample size by hazard ratio | | | |
|------------------|---|------|------|--|
| Fibrinogen level | 0.60 | 0.70 | 0.80 | Survival estimates (monthly) |
| > 250 | 152 | 296 | 726 | 0.83, 0.69, 0.51, 0.51, 0.46, 0.41, 0.37, 0.34, 0.30, 0.29, 0.27, 0.25 |
| > 300 | 150 | 294 | 724 | 0.83, 0.68, 0.59, 0.51, 0.45, 0.40, 0.36, 0.33, 0.30, 0.29, 0.26, 0.25 |
| > 350 | 150 | 292 | 716 | 0.83, 0.68, 0.58, 0.50, 0.45, 0.40, 0.36, 0.33, 0.29, 0.28, 0.26, 0.24 |

528

| > 400 | 144 | 284 | 696 | 0.82, 0.66, 0.57, 0.48, 0.43, |
|-------|-----|-----|-----|-------------------------------|
| | | | | 0.38, 0.34, 0.31, 0.27, 0.26, |
| | | | | 0.24, 0.22 |

529

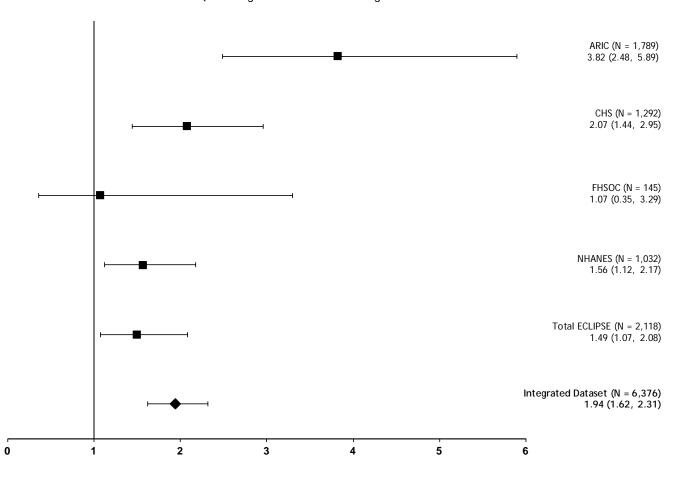
- 530 Power analysis specifications:
- 531 1) Power = 0.8

532 2) One-tailed log rank test comparing two survival curves with $\Box = 0.05$

- 533 3) 10% loss to follow-up
- 534 4) Equal sample size between groups
- 535 Assumptions:
- 536 1) Loss to follow-up has an exponential distribution
- 537 2) Survival rates for control group equal to estimates obtained from Cox regression models for high
- 538 fibrinogen classes
- 539 3) Estimation of treatment group survival curve based on proportional hazards

540 **Figure 3**.





(Fibrinogen Threshold = 350 mg

| | Total Sample Size by Hazard Ratio | | | |
|------------------|-----------------------------------|-------|-------|---|
| Fibrinogen Level | 0.60 | 0.70 | 0.80 | Survival Estimates (every 4 months) |
| > 250 | 2,162 | 4,092 | 9,768 | 0.996, 0.989, 0.980, 0.974, 0.966, 0.959, 0.950, 0.941, 0.933 |
| > 300 | 1,804 | 3,416 | 8,156 | 0.995, 0.986, 0.975, 0.969, 0.958, 0.950, 0.940, 0.929, 0.920 |
| > 350 | 1,486 | 2,814 | 6,724 | 0.994, 0.983, 0.970, 0.962, 0.949, 0.939, 0.928, 0.915, 0.903 |
| > 400 | 1,318 | 2,500 | 5,974 | 0.993, 0.981, 0.966, 0.957, 0.943, 0.931, 0.918, 0.904, 0.891 |

Table 3: Sample sizes by fibrinogen level and hazard ratio to achieve a power of 0.8 in a study comparing survival curves for "control" and "treatment" groups based on the number of deaths over a 3 year time-period

544 Table 4: Sample size (95% CI) estimates by plasma fibrinogen concentration thresholds and hazard ratios based on the number of deaths over a 3-year

545 time-period for ECLIPSE subjects by history of exacerbation

| Fibrinogen N N (%) of subjects Level with mortality within 36 months* | | Total Sample Size by Hazard Ratio* | | | | | |
|---|-------------|---|---------------------|---|-----------------------|---------------|--|
| | HR=0.70 | Difference over no threshold, n (%) | HR=0.80 | Difference over no threshold, n (%) | | | |
| Without a histo | ry of exace | erbation | | | | | |
| No Threshold | 1,114 | 32 (3%) | 4,744 (3,836-6,116) | | 11,398 (9,164-14,956) | | |
| > 250 | 1,082 | 30 (3%) | 4,862 (3,806-6,364) | +118 (2%) | 11,606 (9,094-15,188) | +208 (2%) | |
| > 300 | 973 | 28 (3%) | 4,888 (3,986-6,512) | +144 (3%) | 11,670 (9,520-15,540) | +272 (2%) | |
| > 350 | 718 | 27 (4%) | 4,090 (3,254-5,384) | -654 (-14%) | 9,766 (7,778-12,852) | -1,632 (-14%) | |
| > 400 | 441 | 20 (5%) | 3,790 (2,906-5,172) | -954 (-20%) | 9,052 (6,948-12,344) | -2,346 (-21%) | |
| With history of | exacerbat | ion | - - | ^ | | | |
| No Threshold | 1,004 | 37 (4%) | 3,830 (3,024-4,640) | | 9,146 (7,228-11,078) | | |
| > 250 | 985 | 35 (4%) | 3,926 (3,206-4,868) | +96 (3%) | 9,380 (7,662-11,622) | +234 (3%) | |
| > 300 | 901 | 34 (4%) | 3,732 (2,948-4,568) | -98 (-3%) | 8,916 (7,050-10,908) | -230 (-3%) | |
| > 350 | 716 | 28 (4%) | 3,536 (2,782-4,414) | -294 (-8%) | 8,446 (6,652-10,540) | -700 (-8%) | |
| > 400 | 488 | 24 (5%) | 3,062 (2,374-3,916) | -768 (-20%) | 7,318 (5,684-9,356) | -1,828 (-20%) | |

546